

# NEVO+600ML

LOW NOISE MEDICAL AC/DC MODULAR CONFIGURABLE POWER SUPPLY

### DATA SHEET



The NEVO+600ML modular configurable medical power supply is the smallest in its class and the ultimate solution for demanding medical applications where size, power density, weight and low noise matter. Its tiny footprint of  $5^{"} \times 3^{"} \times 1.61^{"}$  weighs only 600 grams and delivers an incredible 450 Watts with a minimum of audible noise.

The input module can accommodate up to four isolated output modules which can be configured into a high power 5"x 3" single output power supply or a multiple output power supply with up to 8 isolated outputs.

Standard features include intelligent fan control providing optimised airflow for various load and temperature conditions, wide output voltage adjust, parallel and series connection of modules and an isolated 5V 200mA bias supply. The low noise fan option allows you to use this innovative power supply in even the quietest of environments.

The series is approved to latest medical standards and features market leading specifications and design in application support.

## MAIN FEATURES

- 450 Watts in 3" x 5" x 1.61"
- Low noise operation (~18dBA reduction from M version)
- Intelligent fan control
- Efficiency up to 89%
- Up to 8 isolated outputs
- User and field configurable
- Parallel and series connection of modules
- Wide output voltage adjust range
- Remote current / voltage programming
- Accurate current sharing
- Standard 5V 200mA bias supply
- UL60601 Ed. 3 (Immunity to Ed. 4)
- 3 Year warranty

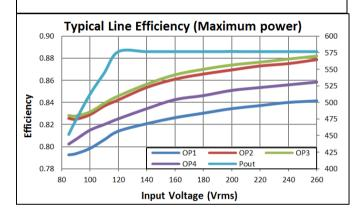
## **SPECIFICATIONS**

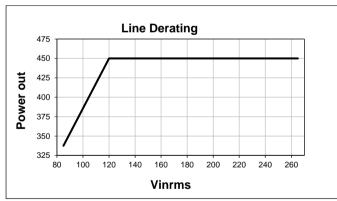
	INPUT ELECTRICAL			
Parameter	Details	Min	Тур Ма	x Units
AC input voltage	Nominal range is 100Vrms to 240Vrms	85	264	Vrms
AC input frequency	Contact factory for 400Hz operation.		50/60 63	
DC input voltage	Medical	120	300	
Power rating	See graphs for deratings		450	
Input current Inrush current	450Watts output at 120Vrms input 265Vrms (cold start)		5 20	Amps Amps
Fusing	5x20 Fast acting		20	Amps
Input current limit	Maintains power factor		8	Amps
Efficiency	See graphs		86 89	%
Idle power	All outputs fitted and enabled		28	Watts
Idle power	All outputs fitted and Disabled		21	Watts
Power factor	Typical value for 300Watts output at 240Vrms input	24	0.96 0.99	
Holdup UVLO	450Watts output at 120Vrms input Turn on only	21 78	24 26 84	mS Vrms
Over temperature	Internally monitored. Latching	115	125	
Reliability	40°C 80% load	115	2	FPMH
Bias voltage	10 C 00701044	4.8	5 5.2	
Bias current		0	200	
• Power good voltage	PNP open collector with internal 10k pull down resistor	8	10 15	
Power good current		0	20	mA
✓ Inhibit voltage		2	15	V
Z Inhibit current	10k ohm input impedance	0.2	1.5	mA
ர Global inhibit voltage		3	15	V
Global inhibit current	t 5k ohm input impedance	0.6	3	mA
∽ AC_OK voltage		1	4	V
AC_OK current		-10	20	mA
AC_OK warning	See user manual for exceptions	5		mS
	INSTALLATION			
Parameter	Details Parameter	Details		_
Equipment class	I Flammability rating	94V-2		
Installation category	II IP rating	IP10		
Pollution degree	2 ROHS compliance	2011/65/EC	2	
Material group	IIIb (indoor use only)			
	RELIABILITY			
C		N 41:	N 4	11
Component	Details	Min	Max	Units
Fan	Mag Lev Std		2.7	FPMH
Input Output	Excluding FAN See individual output datasheets		2	FPMH FPMH
Warranty	See mulvidual output datasheets		3	Years
			-	
	SAFETY			
Parameter	Details	Min	Max	Units
	Input to output		4000	Vac
Isolation voltage	Input to chassis		1500	Vac
isolation voltage	Output to chassis		250	Vdc
	Output to output	7	250	Vdc
Isolation clearance	Primary to secondary (reinforced) Primary to chassis (basic)	2.5		mm mm
	Primary to secondary (reinforced)	12		mm
Isolation creepage	Primary to chassis (basic)	4		mm
Leakage current	Medical: 265Vac, 63Hz, 25°C		300	uA
	MECHANICAL			
Parameter	Details			
Size	77.7mm x 133.7mm x 41.0mm (all external dimensions ± 1.0mm)			
Weight	360 gram + 60 gram per output module			
Mounting	Bottom or side mounting (see diagram for details)			
	ENVIRONMENTAL			
• Parameter	Details	Min	Max	Units
O Temperature		-40	+85	°C
<ul> <li>Humidity</li> </ul>	Relative, non-condensing	5	95	%
O Altitude	Relative, non-condensing	5 -200	95 5000	% m
Humany	Relative, non-condensing			
Altitude Air Pressure	Relative, non-condensing Full power	-200	5000	m
Altitude Air Pressure C Temperature		-200 54 -20 50	5000 106	m kPa
Altitude Altitude Air Pressure C Temperature	Full power Derate input and outputs at 2.5%/°C Relative, non-condensing	-200 54 -20	5000 106 50	m kPa °C
Altitude Altitude Air Pressure Temperature Humidity Altitude	Full power Derate input and outputs at 2.5%/°C	-200 54 -20 50 5 -200	5000 106 50 70 95 3000	m kPa ℃ ℃ % m
Altitude Altitude Air Pressure Temperature Humidity Altitude Altitude Air Pressure	Full power Derate input and outputs at 2.5%/°C Relative, non-condensing (-200 to 2000m for UL60601-1)	-200 54 -20 50 5 -200 78	5000 106 50 70 95 3000 106	m kPa ℃ ℃ % m kPa
Altitude Altitude Air Pressure Temperature Humidity Altitude Air Pressure Noise level Noise level	Full power Derate input and outputs at 2.5%/°C Relative, non-condensing (-200 to 2000m for UL60601-1) Variable. Measured 1m from fan intake	-200 54 -20 50 5 -200	5000 106 50 70 95 3000	m kPa ℃ ℃ % m
Altitude     Altitude     Air Pressure     Temperature     Humidity     Altitude     Air Pressure     Altitude     Air Pressure     Altitude	Full power Derate input and outputs at 2.5%/°C Relative, non-condensing (-200 to 2000m for UL60601-1)	-200 54 -20 50 5 -200 78	5000 106 50 70 95 3000 106	m kPa ℃ ℃ % m kPa

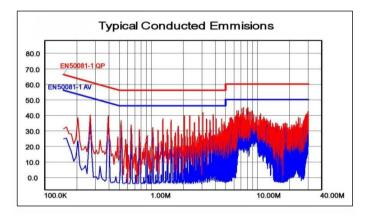
		EMC	
10	Parameter	Standard	Level
Emissions	Radiated electric field	EN55011, EN55022, FCC	В
issi	Conducted emissions	EN55011, EN55022, FCC	В
Ĩ.	Harmonic distortion	EN61000-3-2	Compliant
	Flicker & fluctuation	EN61000-3-3	Compliant
	Electrostatic discharge	EN61000-4-2 (15kV air, 8kV contact)	4
	Radiated RFI	EN61000-4-3 (10V/m)	3
nit	Fast transient burst	EN61000-4-4 (2kV)	3
nu	Input line surges	EN61000-4-5 (1kV L-N, 2kV L-E)	3
Immunity	Conducted RFI	EN61000-4-6 (10V)	4
_	Power freq. magnetic field	EN61000-4-8 (10A/m)	3
	Voltage dips	EN61000-4-11 (EN55024)	Compliant
	5		

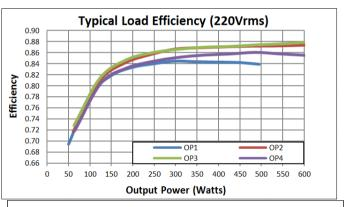
AGENCY APPROVALS		
Standard	Details	File
UL60601-1	UL60601-1: 2006	UL: E316486
IEC/EN60601-1	IEC 60601-1: 1998 + A1: 1991 + A2: 1995	
CAN/CSA-C22.2 No. 60601-1	CAN/CSA-C22.2 No. 60601-1 (2008)	
ANSI/AAMI ES60601-1	ANSI/AAMI ES60601-1 (2005 + C1:09 + A2:10)	
CE MARK	LVD 2014/35/EU	

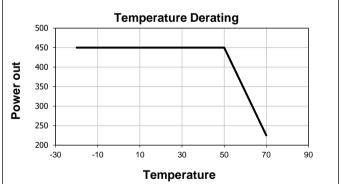
CB certificate and report available on request





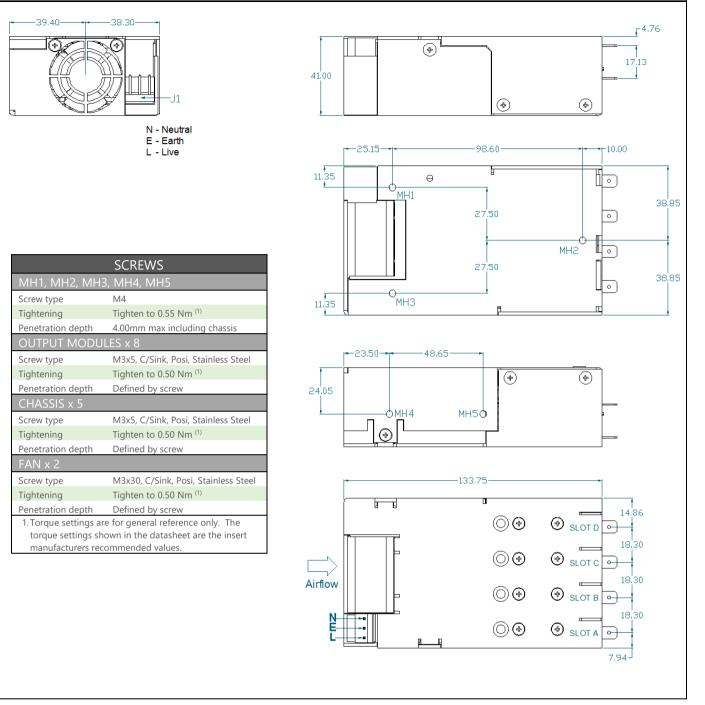






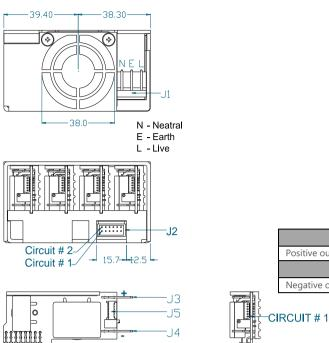
DOC-DTS-016-01, NEVO+600ML Medical Low Noise Datasheet

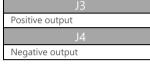
### MECHANICAL DIMENSIONS AND MOUNTING SCREWS



#### CONNECTORS

	PINOUTS	
	J1	
Circuit	Details	
1	Live	
2	Earth	
3	Neutral	
	J2	
Circuit	Details	
1	Power good	Slot A
2	Inhibit	SIOLA
3	Power good	Slot B
4	Inhibit	5101 0
5	Power good	Slot C
6	Inhibit	
7	Power good	Slot D
8	Inhibit	
9	Global inhibit	
10	AC OK	
11	+5V 200mA bias supply	
12	СОМ	
	J5 <sup>(4)</sup>	
Circuit	Details	
1	-Sense	
2	+Sense	
3	Voltage control	
4	Current control / share / o	ut
5	COM	
6	+5V local bias supply	





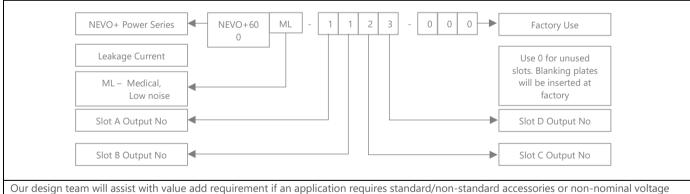
REF.	DETAILS	MANUFACTURER		TERMINAL
J1	MAINS INPUT: 3 Pin, 5.08mm, with Friction Lock, 18-24 AWG	MOLEX	10013036	0008701031
J2	GLOBAL SIGNALS: 12 Pin, 2mm, with Friction Lock, 24-30 AWG	MOLEX	511101251	0503948051
J3/4(1)	OUTPUT POWER TERMINAL: TAB SIZE 6.35mmx0.8mm	VARIOUS		VARIOUS
J5	OUTPUT SIGNALS: 6 Pin, 1.25mm, with Friction lock, 28-32	MOLEX		
	AWG		0510210600	0500588000

2. Direct equivalents may be used for any connector parts

3. All cables must be rated 105°C min, equivalent to UL1015

Pinout is for single output types only

#### PART NUMBERING SYSTEM



settings.

Once approved, the factory will issue a 3 or 4 digit code for your specific configuration which can be used for all future orders of the same configuration.

When ordering an input unit with no outputs inserted, simply order NEVO+600ML

All specifications are believed to be correct at time of publishing. Vox Power Ltd reserves the right to make changes to any of its products and to change or improve any part of the specification, electrical or mechanical design or manufacturing process without notice. Vox Power Ltd does not assume any liability arising out of the use or application of any of its products and of any information to the maximum extent permitted by law. No license, express or implied, by estoppel or otherwise, to any intellectual property rights is granted by this document or by any products of Vox Power Ltd. VOX POWER LTD DISCLAIMS ALL WARRANTIES AND REPRESENTATIONS OF ANY KIND WHETHER EXPRESS OR IMPLIED, INCLUDING, BUT NOT LIMITED TO, IMPLIED WARRANTIES OF SUITABILITY, FITNESS FOR PURPOSE, MERCHANTABILITY AND NONINFRINGEMENT.

Please consult your local distributor or Vox Power directly to ensure that you have the latest revision before using the product and refer to the latest relevant user manual for further information relating to the use of the product. Vox Power Ltd products are not intended for use in connection with life support systems, human implantations, nuclear facilities or systems, aircraft, spacecraft, military or naval missile, ground support or control equipment used for the purpose of guidance navigation or direction of any aircraft, spacecraft or military or naval missile or any other application where product failure could lead to loss of life or catastrophic property damage. The user will hold Vox Power Ltd harmless from any loss, cost or damage resulting from its breach of these provisions.

DOC-DTS-016-01, NEVO+600ML Medical Low Noise Datasheet