MICRO-MATCH FSID P ACTIVE

Micro-MaTch | Micro-MaTch Industrial


TE Part # 7-215460-8 TE Internal #: 7-215460-8

FEMALE-ON-BOARD CONNECTOR SIDE ENTRY

View on TE.com >



Connectors > PCB Connectors > Wire-to-Board Connectors > FFC, FPC & Ribbon Connectors > Ribbon Cable Connectors > FEMALE-ON-BOARD CONNECTOR SIDE ENTRY



Connector System: Board-to-Board

Number of Positions: 8

Centerline (Pitch): 1.27 mm [.05 in]

PCB Mount Retention: With

PCB Mount Retention Type: Kinked Solder Tails

All FEMALE-ON-BOARD CONNECTOR SIDE ENTRY (45)

Features

Product Type Features

Product Type	Connector
Board Standoff	With
Type of Connector	Female-on-Board
Connector Type	Connector Assembly
Header Type	Shrouded
Connector System	Board-to-Board
Row-to-Row Spacing	1.5 mm
Connector Style	Receptacle
Profile	Standard
Connector & Contact Terminates To	Printed Circuit Board
Configuration Features	

Ejection Latches	Without
Number of Positions	8
PCB Mount Orientation	Right Angle

Electrical Characteristics

Operating Voltage	100 VAC
Insulation Resistance	1000 ΜΩ



Body Features

body realures	
Daisy Chain	Without
Contact Features	
Contact Termination Area Plating Material	Tin
Contact Design	Dual Beam
Contact Transmits (Typical)	Signal (Data)
Vacuum Tape	Without
Contact Mating Area Plating Thickness	3 – 5 μm[118.11 – 196.85 μin]
Contact Termination Area Plating Thickness	3 – 5 μm[118.11 – 196.85 μin]
Contact Type	Socket
Contact Mating Area Plating Material	Tin
Contact Underplating Material	Nickel
PCB Contact Termination Area Plating Material	Tin
Contact Base Material	Phosphor Bronze
Contact Current Rating (Max)	1.5 A
Termination Features	
Termination Post Length	3.1 mm[.122 in]
Termination Method to Printed Circuit Board	Through Hole
Mechanical Attachment	
Locking Latch	Without
Polarization	Without
Mating Retention	Without
Mating Alignment	With
Contact Retention in Housing	Press-Fit
PCB Mount Alignment	Without
Panel Mount Feature	Without
PCB Mount Retention	With
PCB Mount Retention Type	Kinked Solder Tails
Mating Alignment Type	Polarization
Mating Connector Lock	Without
Housing Features	
Mating Entry Location	Side



Housing Material	Polyester - GF
Housing Color	Red
Centerline (Pitch)	1.27 mm[.05 in]
Dimensions	
Length	12.2 mm[.48 in]
Height	5.8 mm[.23 in]
Usage Conditions	
Operating Temperature Range	-40 – 105 °C
Industry Standards	
UL Flammability Rating	UL 94V-0
Packaging Features	
Packaging Quantity	250

Box & Carton

Product Compliance

Packaging Method

For compliance documentation, visit the product page on TE.com>

EU RoHS Directive 2011/65/EU	Compliant
EU ELV Directive 2000/53/EC	Compliant
China RoHS 2 Directive MIIT Order No 32, 2016	No Restricted Materials Above Threshold
EU REACH Regulation (EC) No. 1907/2006	欧洲化学品管理局最新发布的SvHCs候选清单: 2019年1月(197) SvHCs候选清单的声明更新至: 2018年1月 (181)
Halogen Content	Not Low Halogen - contains Br or Cl > 900 ppm.
Solder Process Capability	Wave solder capable to 265°C

Product Compliance Disclaimer

This information is provided based on reasonable inquiry of our suppliers and represents our current actual knowledge based on the information they provided. This information is subject to change. The part numbers that TE has identified as EU RoHS compliant have a maximum concentration of 0.1% by weight in homogenous materials for lead, hexavalent chromium, mercury, PBB, PBDE, DBP, BBP, DEHP, DIBP, and 0.01% for cadmium, or qualify for an exemption to these limits as defined in the Annexes of Directive 2011/65/EU (RoHS2). Finished electrical and electronic equipment products will be CE marked as required by Directive 2011/65/EU. Components may not be CE marked. Additionally, the part numbers that TE has identified as EU ELV compliant have a maximum concentration of 0.1% by weight in homogenous materials for lead, hexavalent chromium, and mercury, and 0.01% for cadmium, or qualify for an exemption to these limits as defined in the Annexes of Directive 2000/53/EC (ELV). Regarding the REACH Regulations, TE's information on SVHC in articles for this part number is still based on the European Chemical Agency (ECHA) 'Guidance on requirements for substances in articles' (Version: 2, April 2011), applying the 0.1% weight on weight concentration threshold at the finished product level. TE is aware of the European Court of Justice ruling of September 10th, 2015 also known as O5A (Once An Article Always An Article) stating that, in case of 'complex object', the threshold for a SVHC must be applied to both the



product as a whole and simultaneously to each of the articles forming part of its composition. TE has evaluated this ruling based on the new ECHA "Guidance on requirements for substances in articles" (June 2017, version 4.0) and will be updating its statements accordingly.

Compatible Parts



TE Part # 7-215464-8
08P.MICRO-MATCH MOB



TE Part # 215083-8
MICRO-MATCH MOW.08P



TE Part # 7-338728-8
MICROM. MOB SMD CON



TE Part # 215464-8 08P.MICRO-MATCH MOB



TE Part # 7-215083-8
MICRO-MATCH MOW.08P



TE Part # 338728-8
MICROM. MOB SMD CON



TE Part # 338095-8
MICRO-MATCH COSI
HSG.

Also in the Series | Micro-MaTch Industrial



Pluggable I/O Cable Assemblies(54)



Ribbon Cable Connectors (203)



Wire-to-Board Connector Contacts(4)

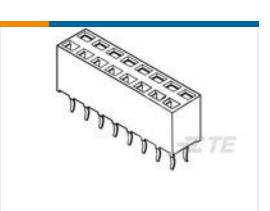
Customers Also Bought




TE Part #1483352-3 MICRO-MATCH LEAD 08P 250MM



TE Part #1483351-2 MICRO-MATCH LEAD 06P 150MM



TE Part #215307-4 2X4P HV100 REC CON. TE, 7.0MM



TE Part #825433-2 MOD 2 PINHDR 1X2 P.





TE Part #1483352-2 MICRO-MATCH LEAD 08P 150MM



TE Part #826629-6 06P AMPMODU II PIN HDR.



Documents

Product Drawings

MICRO-MATCH FSID P

English

CAD Files

3D PDF

3D

Customer View Model

ENG_CVM_CVM_7-215460-8_J.2d_dxf.zip

English

Customer View Model

ENG_CVM_CVM_7-215460-8_J.3d_igs.zip

English

Customer View Model

ENG_CVM_CVM_7-215460-8_J.3d_stp.zip

English

Datasheets & Catalog Pages

Micro-MaTch Catalog

English

Ribbon Cable Interconnect Solutions

English

Centerline Micro-Match Connector Series

English

Product Specifications

Product Specification

English

Product Environmental Compliance

TE Material Declaration

English

Agency Approvals

UL Report

English

MICRO-MATCH FSID P

TE Part # 7-215460-8 TE Internal #: 7-215460-8

